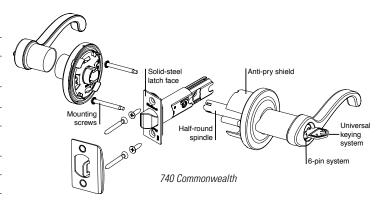
Specifications

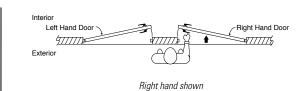


ULTRAMAX LEVERS

Door Prep	Cross Bore 2-1/8" Edge Bore 1" Latch Face 1" x 2-1/4".			
Backset	Adjustable to 2-3/8" or 2-3/4".			
Door Thickness	1-3/8" — 1-3/4" doors standard. 2-1/4" doors optional on 720 and 740 models.			
Cylinder	6-pin removable core.			
Faceplate	1" x 2-1/4". Specify round corner, square corner or drive-in.			
Strikes	2-1/4" full lip. Specificy round corner or square corner. Other options available.			
Bolt	1/2" throw. Nickel plated.			
Door Handing	Specify handing when ordering entry and dummy functions.			
ANSI/BHMA	A156.2 Grade 2.			
ADA	Functions 720, 788 satisfy section 4.13.9. ADA requirement.			
UL	N/A			



Door Handing



FUNCTIONS



Passage/Hall/Closet: Both levers always free.

- 720 F75



Privacy/Bed/Bath: Both levers locked or unlocked by turnbutton inside. Outside lever unlocked by emergency key.

— **730** F70



Keyed Entry Lever: Outside locked or unlocked by key outside or turnbutton inside.

- **740** *F82*

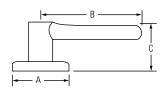


Half Dummy Trim, Surface Mounted: For doors where only a pull is required. No operation.

- 788

Note: ANSI/BHMA functions are listed in italics.

DIMENSIONS



Design	Α	В	C	C (Keyed)
Brooklane®	2-5/8"	4-3/16"	2-3/16"	2-7/8"
Commonwealth®	2-5/8"	3-5/8"	1-15/16"	2-11/16"
Pembroke™	2-5/8"	4-7/32"	2-7/16"	2-7/8"

Description See Page Split Finishes Price is higher of two finishes. 58 Keyed Alike (KA) is standard. Keying 2 1/4" thick door 60-61 screw pack Faceplates Included. Specify round corner, square corner or drive-in. Strikes 51-52 Included. Specify round corner, square corner or full round. Latches 47-50 Adjustable to 2 3/8" or 2 3/4". Specify round corner, square corner or drive-in.

Cylinder core & 54-55 housing

OPTIONS

www.kwikset.com • 1-800-327-LOCK